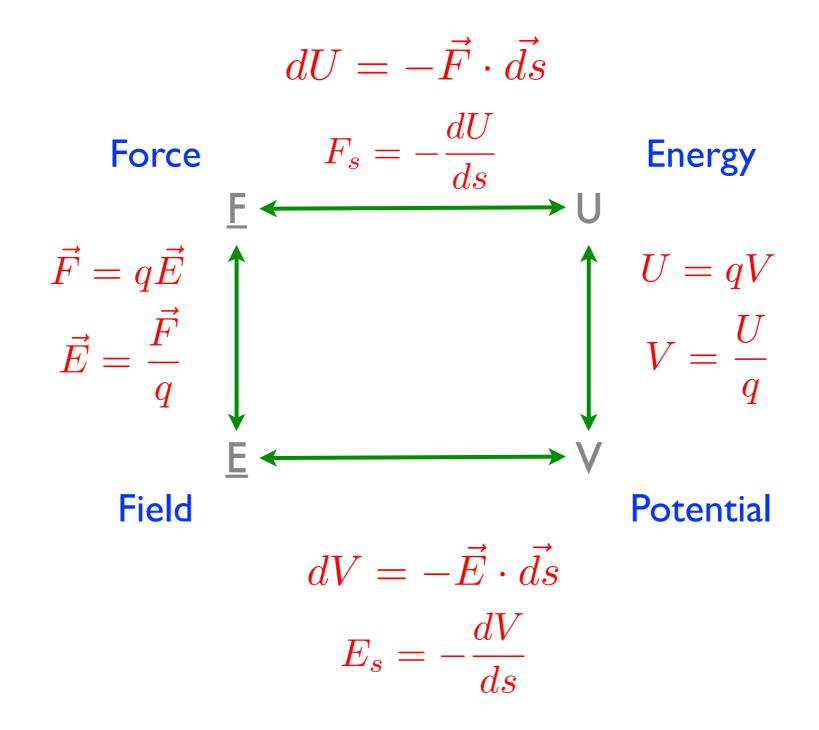
4 Electric Quantities



Equipotentials and Fields

Consider the relationship: $dV = -\vec{E} \cdot \vec{ds}$

What happens if we choose the path *ds* to follow an equipotential?

The change in voltageA) positivedV along the path is:B) negativeC) zero

- C) zero
- D) can't determine

Which from the equation above means that the angle between *E* and *ds* is:

A) 0°

B) 90°

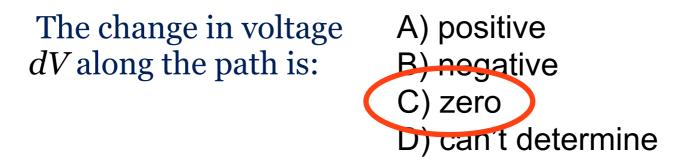
C) 180°

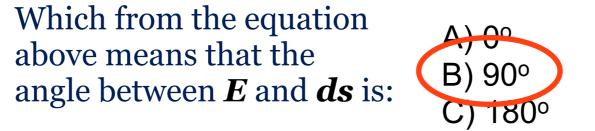
D) can't determine

Equipotentials and Fields

Consider the relationship: $dV = -\vec{E} \cdot \vec{ds}$

What happens if we choose the path *ds* to follow an equipotential?

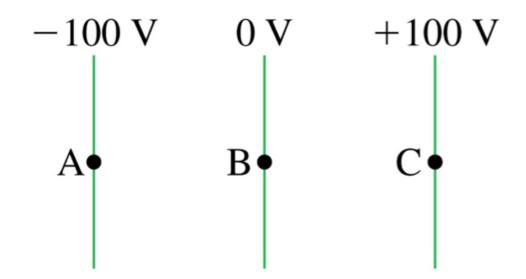




D) can't determine

The electric field runs downhill perpendicular to equipotential lines.

Charges and Fields PhET



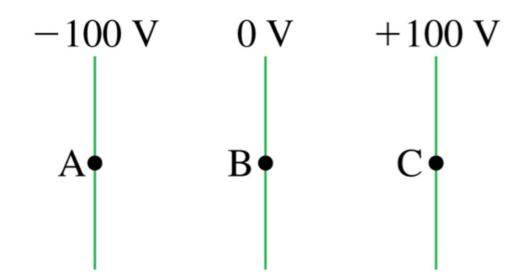
An electron is released from rest at point B, where the potential is 0 V. Afterward, the electron

A) moves toward A with a steady speed.

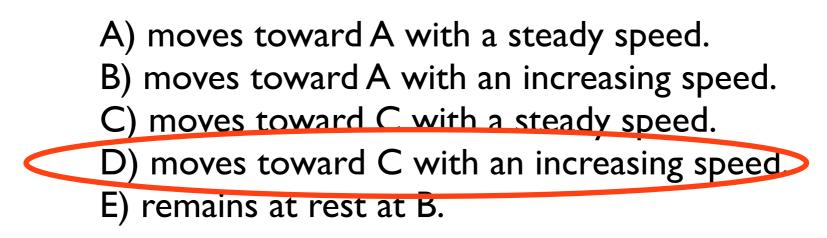
B) moves toward A with an increasing speed.

C) moves toward C with a steady speed.

- D) moves toward C with an increasing speed.
- E) remains at rest at B.



An electron is released from rest at point B, where the potential is 0 V. Afterward, the electron



 $E_s = -\frac{av}{r}$

The electric field is in the direction of decreasing potential. Negative charges move against electric fields and up potential gradient.s That's the opposite of positively charged particles.

Alessandro Volta



Discovered methane (1776), invented the battery (to prove Galvani wrong) and capacitance (early 1800s).





Frankenstein 1931

Electromagnetism

Big Picture

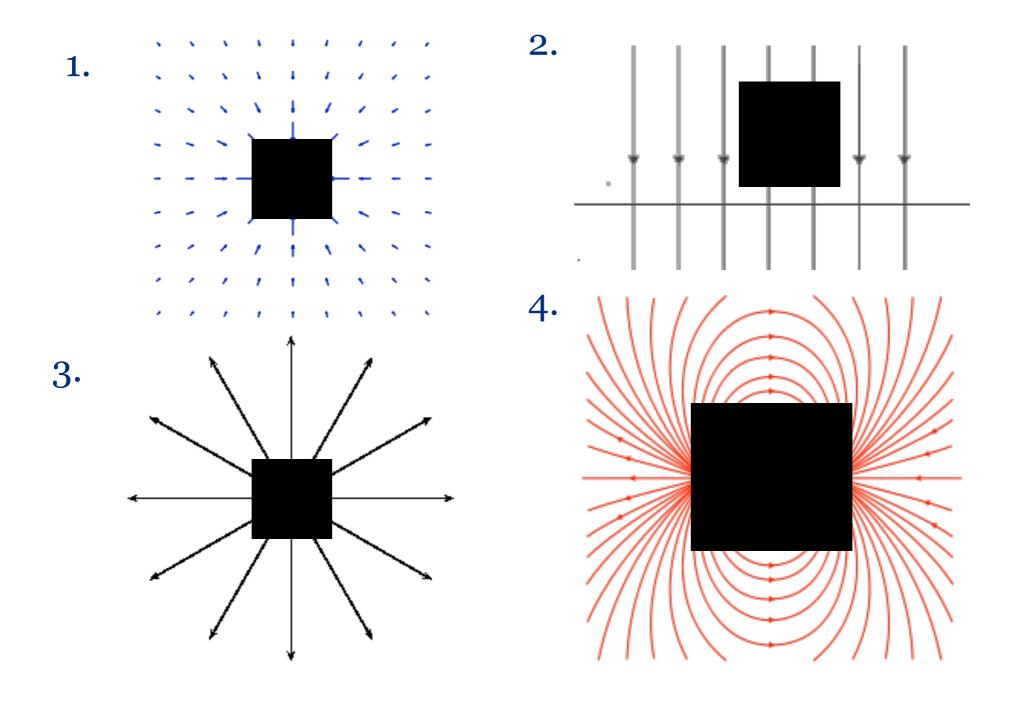
- I. Understand the fundamentals of electrostatics and magnetism.
- 2. Use these fundamentals to "build" circuit components. Learn to analyze these circuits
- 3. Express these fundamentals in the form of Maxwell's equations. Unification! See how Maxwell's equations predict something new.

Gauss's Law



Flux and Charge

Gauss realized that the charge configuration inside a surface can be determined by the field lines through the surface (flux).



Carl Frederich Gauss

- German (1777-1855), from a poor family
- *Disquisitiones Arithmeticae* (written 1798, 21!)
- Contributed to number theory, statistics, analysis, geometry, geophysics, astronomy, optics, electrostatics, ... (predicted orbit of Ceres)
- Hated teaching!
- Wanted a heptadecagon (17-gon) on his grave
- Large number of things named after him:

Gaussian integers, Gauss curvature, Gauss (unit), Gaussian distribution, Gaussian beam, Gaussian quadratures, Gaussian noise, ...

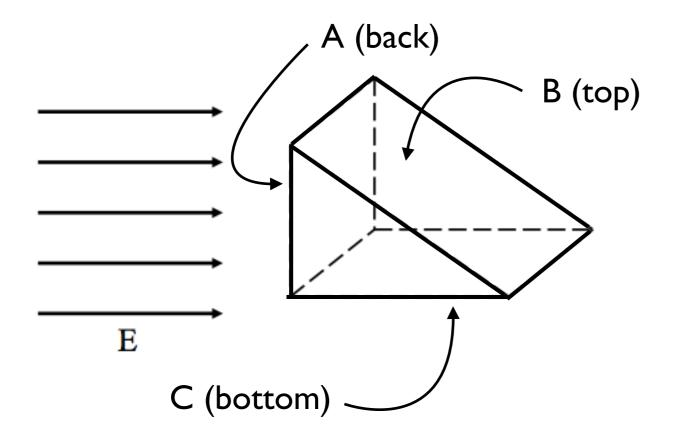
& Gauss's Law





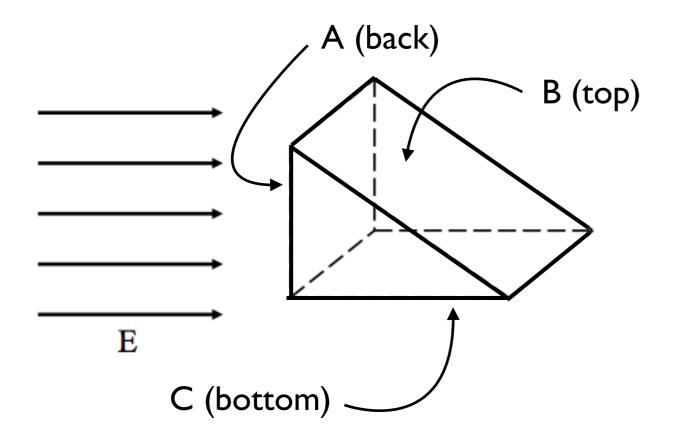
Rain and Sprinklers Q1

A prism-shaped closed surface is in a constant, uniform electric field E.

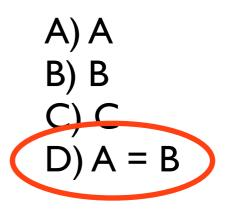


Which face has the largest magnitude of electric flux through it?

A prism-shaped closed surface is in a constant, uniform electric field E.

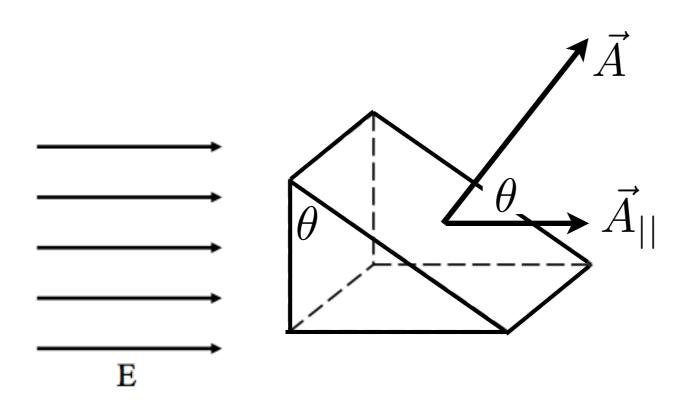


Which face has the largest magnitude of electric flux through it?



Even though B is bigger than A, B is tilted compared to A. So, A and B have the same number of field lines going through them.

Flux and Angle



Flux Transparencies

The tilted surface and surface || to the electric field have the same flux through them.

These areas are related by the angle between their area vectors.

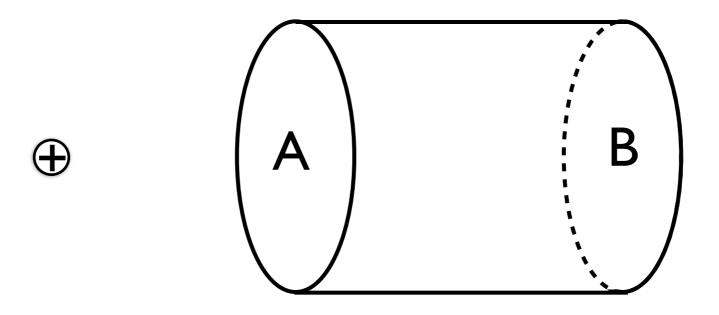
$$A_{||} = A\cos(\theta)$$

The flux though the tilted area can be written in terms of the flux through the perpendicular area:

$$\Phi = EA_{||} = EA\cos(\theta) = \vec{E} \cdot \vec{A}$$

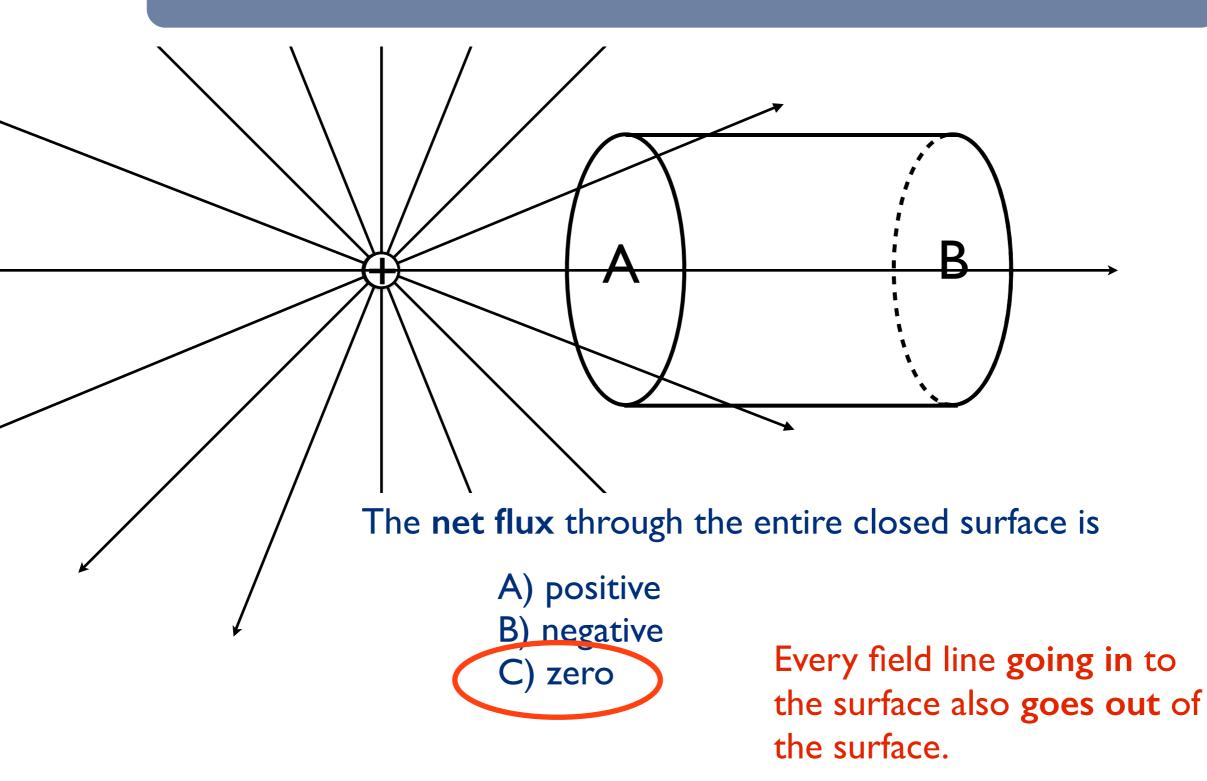


Rain and Sprinklers Q2 and Q3



The **net flux** through the entire closed surface is

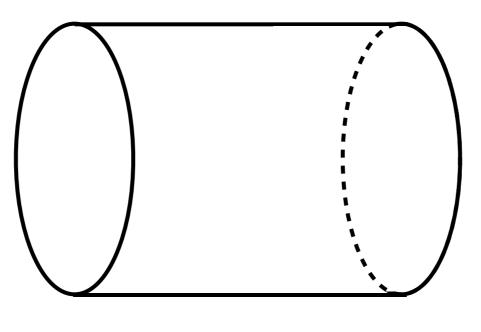
A) positiveB) negativeC) zero



Where must the charge be located for the flux to be positive?

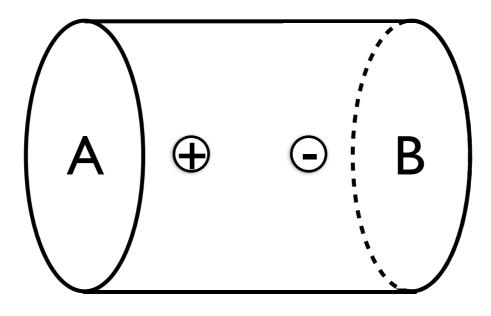
Non-zero net flux

Where must the charge be located for the net flux to be non-zero?



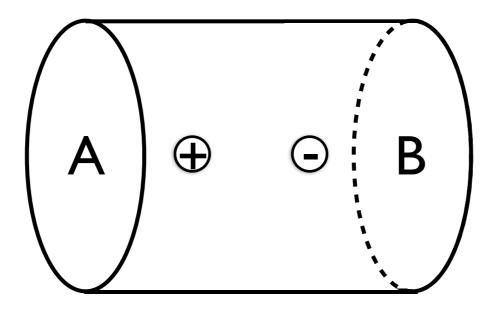
Flux Transparencies

A positive and negative charge rest inside the cylinder. They're equal distance away from the ends of the cylinder.



What is the net flux through the closed surface? A) positive B) negative C) zero

A positive and negative charge rest inside the cylinder. They're equal distance away from the ends of the cylinder.



What is the net flux through the closed surface?

A) positiveB) negativeC) zero

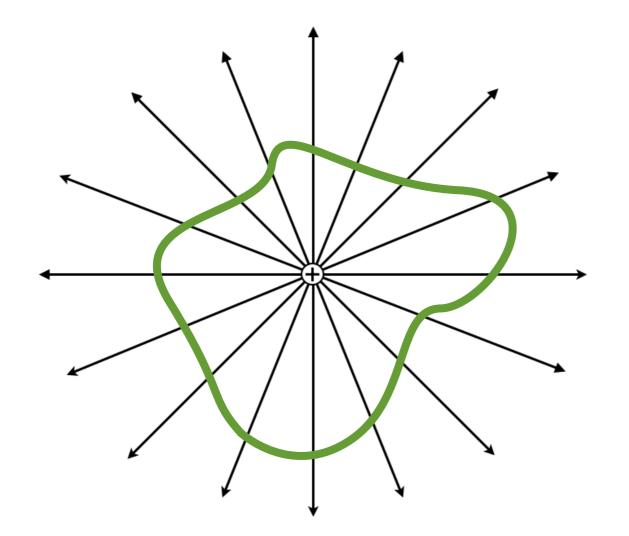
It's not enough that the charges are inside the surface, but they can't add to zero. The flux through A is positive. The flux trough B is negative, but the same magnitude. The flux through the curved side is zero. So the net flux is zero.



Rain and Sprinklers Q4 - Q7

Gauss's Law

The net flux through a closed surface (Gaussian surface) is proportional to the net charge inside the surface. It does not depend on the shape of the surface.



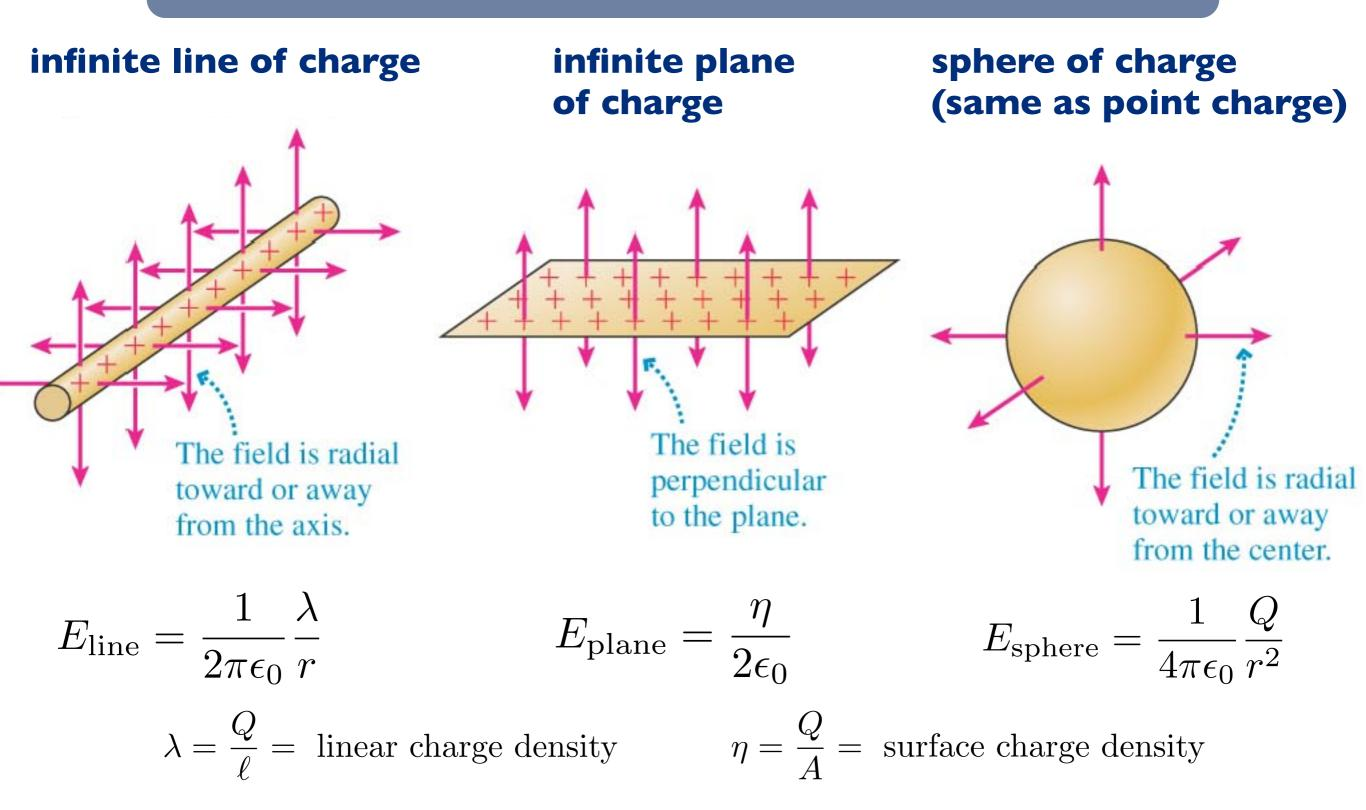
Gauss's Law:

enclosed $\Phi_{\rm net}$ ϵ_0

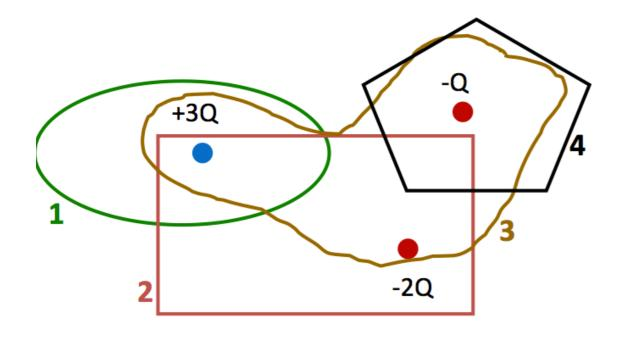
Flux Transparencies

The flux **out** of the closed Gaussian surface is **positive**. Flux flowing **in to** the closed Gaussian surface is **negative**.

Three Basic Charge Distributions



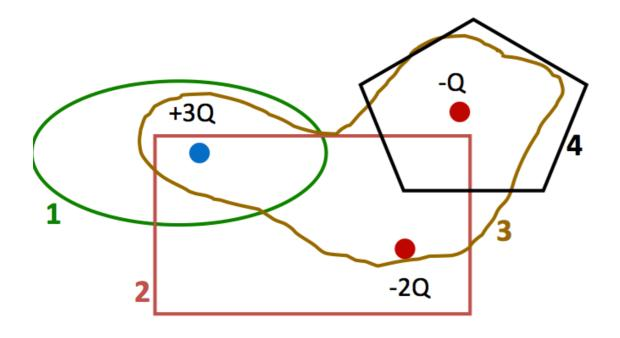
Which surface has the largest **magnitude** of electric flux?

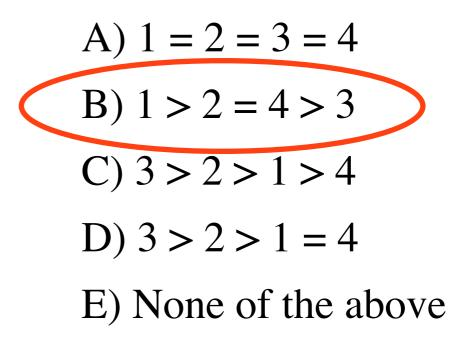


- A) 1 = 2 = 3 = 4
- B) 1 > 2 = 4 > 3
- C) 3 > 2 > 1 > 4
- D) 3 > 2 > 1 = 4

E) None of the above

Which surface has the largest **magnitude** of electric flux?



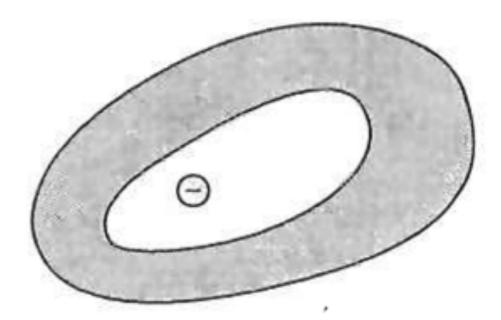


Region 1: Net charge is +3Q Region 2: Net charge is +Q Region 3: Net charge is 0 Region 4: Net charge is -Q Here, we are worried about the magnitude of the flux, so the flux thru region 2 & 4 are the same. The flux thru region 2 is outward (+), while the flux thru region 4 is inward (-).

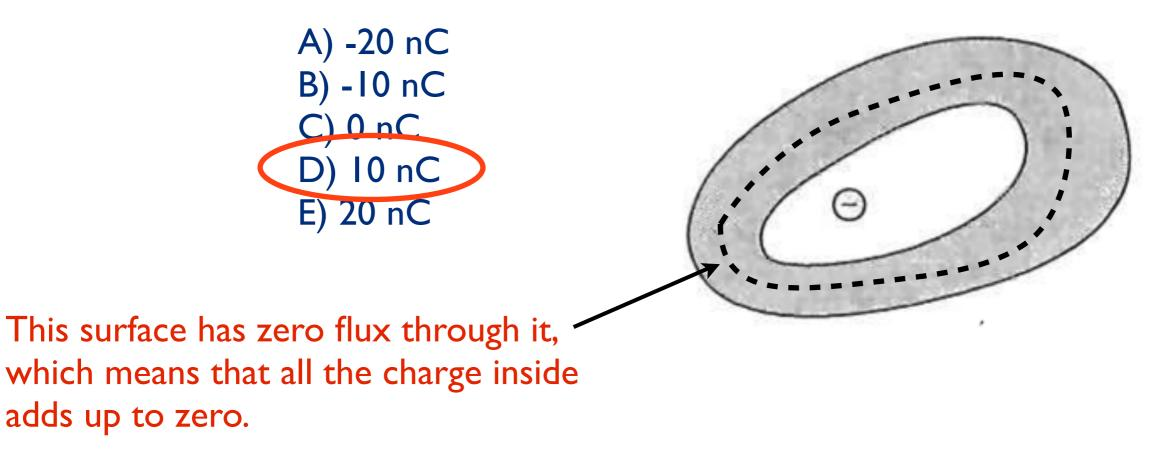
Again, electric flux is equal to " $Q_{enclosed}/\epsilon_0$ "

A -10nC charge sits inside a conductor. Use Gauss's Law and the fact that E = 0 in a conductor to find the total charge on the **inside surface** of the conductor.

> A) -20 nC B) -10 nC C) 0 nC D) 10 nC E) 20 nC



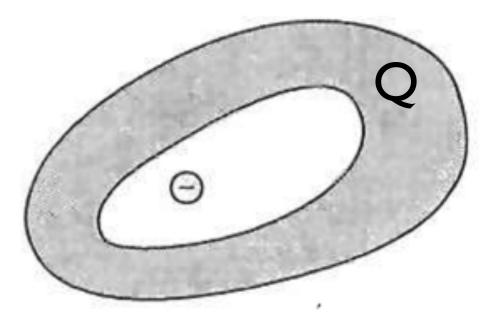
A -10nC charge sits inside a conductor. Use Gauss's Law and the fact that E = 0 in a conductor to find the total charge on the **inside surface** of the conductor.



$$\Phi = \frac{Q_{\text{enclosed}}}{\epsilon_0} \quad \text{implies} \quad -10 \text{ nC} + q_{\text{surface}} = 0$$

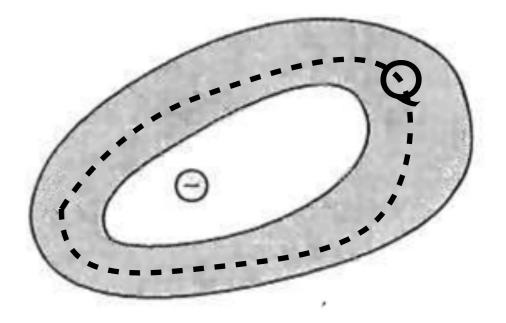
A -10nC charge sits inside a conductor. The conductor itself has a charge of Q = 5 nC.

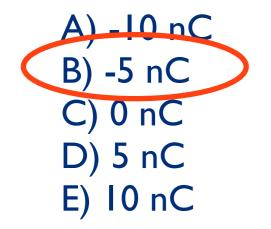
Find the total charge on the **outside** surface of the conductor.



A -10nC charge sits inside a conductor. The conductor itself has a charge of Q = 5 nC.

Find the total charge on the **outside** surface of the conductor.





E = 0 inside conductor, so the inside surface still has -10 nC.

The total conductor has a charge equal to the sum of the charges on each surface:

$$Q = q_{\text{outside}} + q_{\text{inside}}$$

which means that

 $q_{\text{outside}} = Q - q_{\text{inside}} = 5 \text{ nC} - 10 \text{ nC} = -5 \text{ nC}$

Maxwell's Equations


$$\begin{split} \oint \mathbf{E} \cdot d\mathbf{A} &= \frac{q_{enc}}{\varepsilon_0} \\ \oint \mathbf{B} \cdot d\mathbf{A} &= 0 \\ \oint \mathbf{E} \cdot d\mathbf{s} &= -\frac{d\Phi_{\rm B}}{dt} \\ \oint \mathbf{B} \cdot d\mathbf{s} &= \mu_0 \varepsilon_0 \frac{d\Phi_{\rm E}}{dt} + \mu_0 i_{enc} \end{split}$$

Motion of electric charge in fields:

$$\vec{F} = q\vec{E}$$



James Clerk Maxwell (1831-1879)

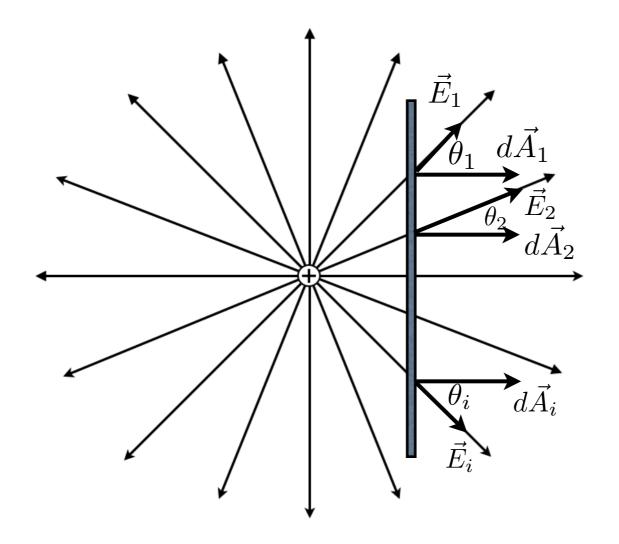


- First scientific paper at age 14 (on oval curves)
- "On Faraday's lines of force" introduced E-M at age 24
- Professorship at age 25
- Worked out that for light R+G+B=white
- Calculated that Saturn's rings had to be made of lumps
- Created first ever colour photograph
- Maxwell distribution and Maxwell's Demon
- Effectively invented dimensional analysis
- Showed that light is EM radiation

Extra Stuff

Flux and Non-Uniform Fields

The angle between the surface and the field changes throughout the surface.



The flux is the sum of a bunch of little pieces.

$$\Phi_e = \sum_i E_i \ dA_i \ \cos \theta_i$$

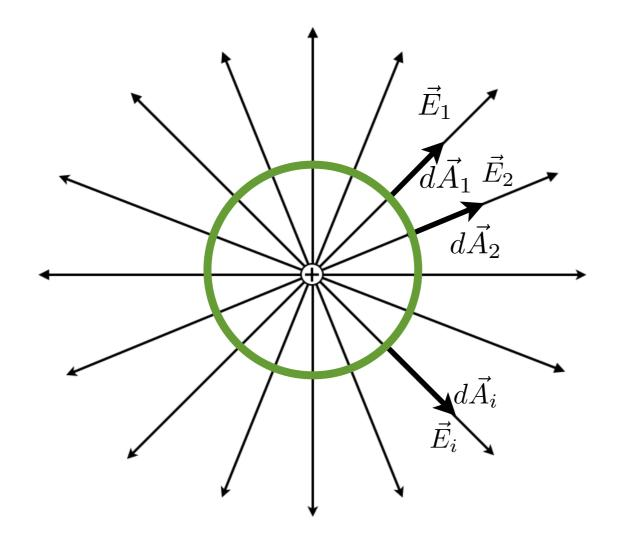
This sum is really an integral

$$\Phi_e = \int \vec{E} \cdot d\vec{A}$$

Flux Transparencies

Question: For the electric field shown, what surface would be easy to evaluate the integral over?

Flux and Non-Uniform Fields



For this **spherical surface** the electric field and area vector are always parallel and **E** has constant strength.

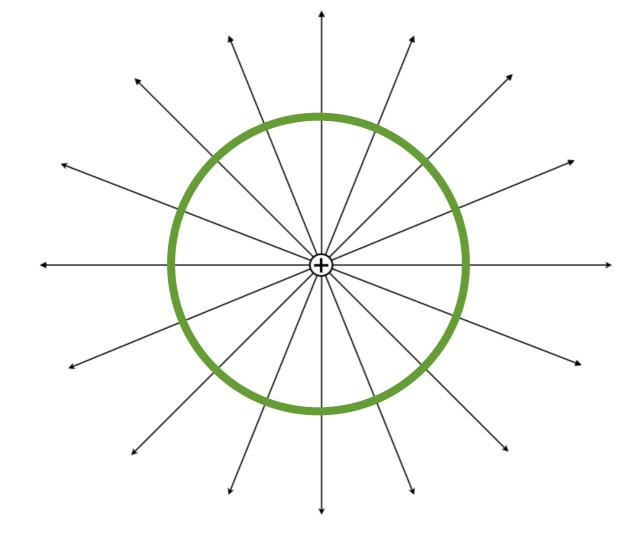
$$\Phi_e = \sum_i E_i \ dA_i \ \cos \theta_i$$
$$= \sum_i E_i \ dA_i$$
$$= EA$$

Just like the uniform field and the flat surface!

Certain electric fields have special surfaces that are **easy to evaluate the flux** through.

Using Gauss's Law

Let's find the electric field for a **point charge**. We know the answer from Coulomb's Law, so this is a test of Gauss's Law.



E in same direction as A everywhere.E same strength everywhere on A means

$$\Phi_e = EA_{\text{sphere}}$$

Gauss's law says that

$$EA_{\text{sphere}} = \frac{Q_{\text{encl}}}{\epsilon_0}$$

Solving for the electric field gives us

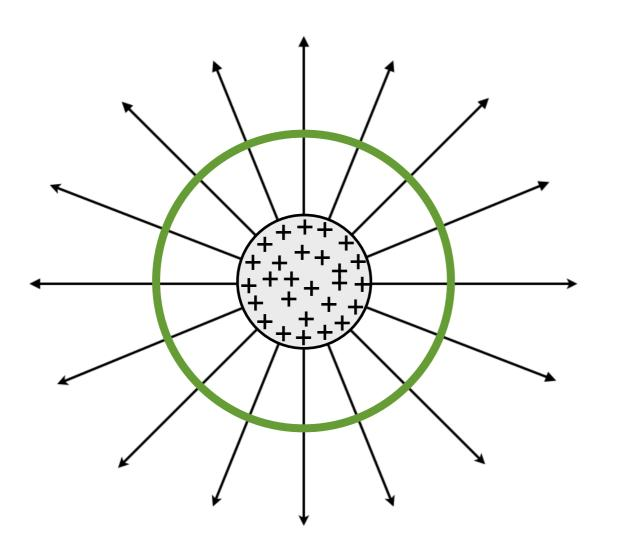
$$E = \frac{1}{A_{\text{sphere}}} \frac{Q}{\epsilon_0} = \frac{1}{4\pi\epsilon_0} \frac{Q}{r^2}$$

Gauss's Law contains Coulomb's Law!

Using Gauss's Law

Let's find the electric field for a **uniformly charged sphere** with radius R and total charge Q.

What would you have to do to evaluate this using Coulomb's Law?



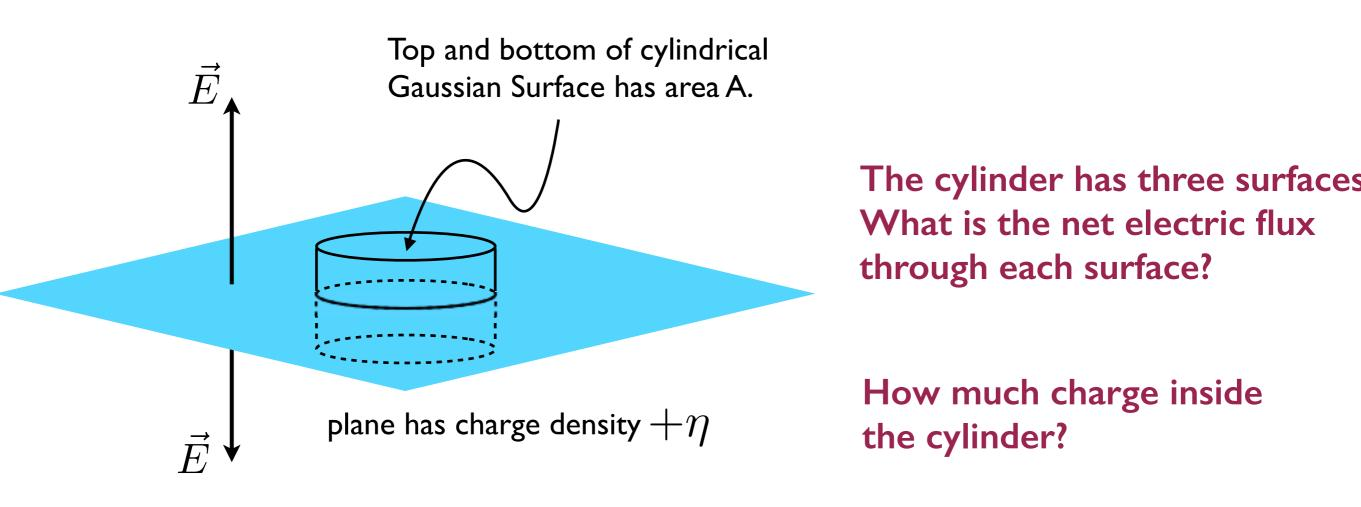
Two Cases:

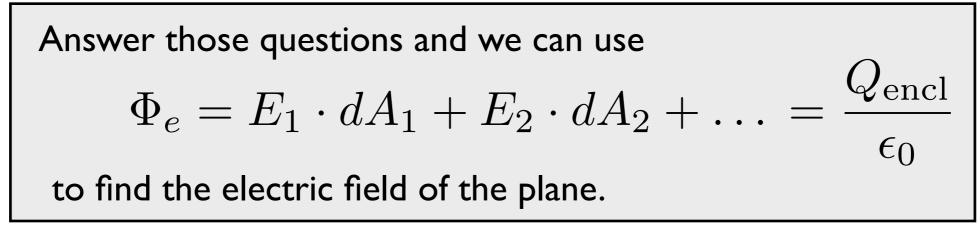
First do R > 0.

Then do R < 0.

Infinite Plane of Charge

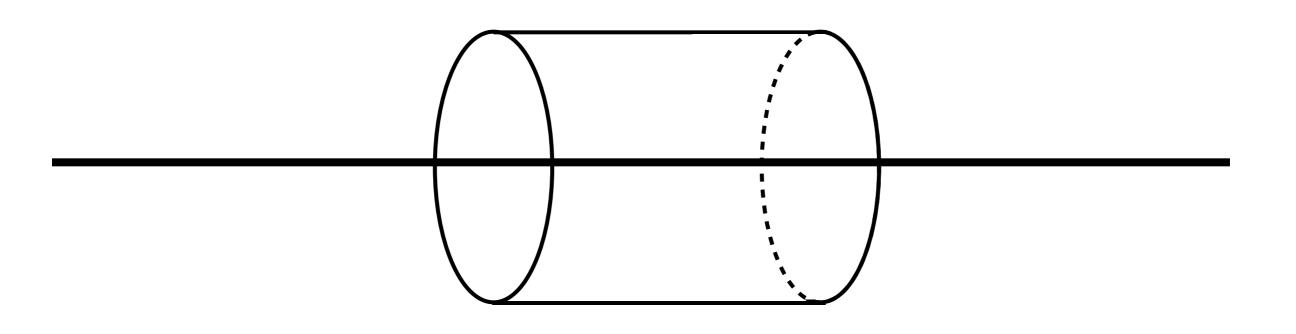
Earlier, we surmised that the field must point away from plane everywhere.





Charged Wire

Consider and infinitely charged wire with linear charge density λ .



This is the Gaussian Surface. What's the shape of the field?